

Date: Tuesday, November 28, 2017

Time: 3:00 - 5:00 pm

Location: OCWCOG Upstairs Conference Room, 1400 Queen Ave, SE Albany OR

Phone: 541-497-7311, Code 841

1. Call to Order Hal Brauner, Chair

2. Agenda Review Chair

3. Public Comment Chair

4. Minutes of August 29, 2017 Meeting (Attachment A)Chair Action Requested: Approval of August 29, 2017 Meeting Minutes

5. Loop Scope Service Analysis Update (Attachment B)
Action Requested: Informational

Lee Lazaro

Loop TAC Chair, Lee Lazaro will provide a Draft Loop Service Analysis Scope of Work.

6. Memorandum of Agreement (MOA) (Attachment C)

Phil Warnock

Action Requested: Review and Approval of Memorandum of Agreement

Staff will provide a draft MOA for review and consideration of approval. Per the Intergovernmental Agreement establishing the governance of the Linn-Benton Loop transit service; "the Board and the City of Albany need to develop a memorandum of agreement sufficient to formalize agreements between the Parties, the Board, Albany, or member entities of the MPOs related to funding, operations, and ongoing expectations for continuing the Loop service."

7. Budget and Ridership Reports (Attachment D1 & D2)

Chris Bailey

Action Requested: Informational

Chris Bailey, Albany City Transit Staff will review the Linn-Benton Loop Budget for FY2017-18 and Ridership Reports for FY 2016-17.

8. Next Meeting and Future Agenda Items

Chair

Action Requested: Discussion only

9. Other Business Chair

10. Adjourn Chair

Next meeting date, Tuesday, February 26, 2018

LINN-BENTON LOOP BOARD DRAFT MEETING MINUTES

Tuesday, August 29, 2017 3:00 – 5:00 pm

Oregon Cascades West Council of Governments Upstairs Conference Room / 1400 Queen Ave. SE, Albany

Board Members and Ex-Officio: Roger Nyquist, Hal Brauner, and Bruce Clemetson **Staff Members:** Barry Hoffman, Ali Bonakdar, Phil Warnock, and Emma Chavez

Guests Present: Arla Miller, Deborah Ensor, and Lee Lazaro

TOPIC	DISCUSSION	DECISION / CONCLUSION
Call to Order and Introductions		The meeting was called to order at 3:03 pm by the Chair, Hal Bruner.
		Introductions were conducted.
2. Agenda Review	Chair Brauner asked if there were any additions or corrections to the agenda.	There were no changes to the agenda.
3. Public Comment		There were no public comments.
4. Minutes of May 30, 2017 meeting		Consensus by the Loop Board to approve the May 30, 2017 meeting minutes as written.
5. Loop Scope Service Analysis Update	Phil Warnock reported that the Loop TAC has had conversations of what changes to the Loop Scope Service Analysis may look like with the passing of HB 2017. He noted that Lee and Mark put together a memo that was emailed out to the Board and TAC.	Consensus from the Loop Board for staff to develop a Scope of

Lee Lazaro went on to review the memo. Lazaro noted that the main topic of conversation at the TAC meetings has been the Scope Service Analysis. Lazaro stated that for many years the Linn-Benton Loop has discussed the need to assess structural options for the delivery of optimal regional public transit connecting services; including joint applications from Linn and Benton County which, unfortunately not funded.

Lazaro stated that with AAMPO's budgeted \$28 thousand in FY16-17 UPWP for a Service Analysis Scope of Work (SOW), the TAC reviewed the SOW and discussed local TDP developments. With the passing of HB 2017 and an increase in public transit programs, the TAC saw an opportunity for the SOW to take on a new and higher scale direction than originally indented with additional funds provided.

Lee went on to review the TAC's August 8th discussion and recommendation per the memo distributed:

Noting very clearly that the rules/regulations of HB 2017 have not yet been developed; the HB 2017-required advisory committee has not yet been developed, and the rules for the advisory committee have not been approved; and there has not yet been a preliminary discussion with any policy boards for discussion purposes, the TAC made some general "working assumptions" (naturally, subject to later adjustment by the Board and/or the political processes set forth in HB2017):

1. A conceptual doubling of current Linn-Benton Loop service is feasible in the coming years, with additional service particularly focused on lower income/employment-related service expansion

Work based on the TAC's recommendation.

Chair Brauner will take the funding discussion to the CAMPO Policy Board and along with staff will take to Loop Partners.

Staff was requested to verify if \$56 thousand would be sufficient funds to accomplish the requested study.

Staff was requested to look for grants through ODOT that could be applied for.

(consistent with Legislative Assembly discussions and HB2017 provisions);

- 2. The doubling of service could potentially be funded by equal HB 2017 allocations from Linn County and Benton County, in the possible range of approximately \$300,000 annually from each county. Consistent with Legislative Assembly discussions, existing allocations from AAMPO, CAMPO, OSU and LBCC would need to continue (the Legislative Assembly expects an expansion of public transit service; and does not expect HB 2017 funds to "fill behind" current resources).
- 3. To provide policy makers with information to support this potential large increase in funding (as well as develop a proposal for review by ODOT/OTC) the Linn-Benton Loop service analysis proposal should be revisited. The existing Linn-Benton Loop routes/schedules were developed more than a decade ago and no longer provide the most efficient delivery of transit service, let alone the efficient delivery of a dramatically increased service. Simply expanding on "more of the same" is not a solid basis for our service analysis.
- 4. A "mini-transit development plan" (similar to the recently developed TDP in Lebanon and a smaller scale than the Albany TDP currently nearing completion), which includes specific recommendations regarding routes and schedules is what is needed. This is a technical report that requires specific skill sets including route/scheduling planning. The estimated cost is \$50,000-60,000 (less than the Lebanon plan and more than the Albany plan). The Albany and Lebanon plans were developed by consultants and we believe it would be appropriate for this task as well.

TAC Recommendation:

The TAC voted on a motion, and agreed to forward this information and recommendation to the Linn-Benton Loop Board. If the Board supports the development of a small-scale transit development study for the Loop, the TAC recommends that the Board request the AAMPO Board and the CAMPO Board to consider funding the plan on an equal basis, in the amount of \$28,000 each.

Ali Bonakdar reminded members that at its last meeting, the Board had requested looking into a reliable funding source for the Linn-Benton Loop. He stated that the Board needs to set priorities and decide if it will work on the SOW or put its efforts into searching for a reliable funding source. Additionally, he noted that CAMPO received Planning 5303 funds and 5307 funds. The Planning funds have been cut, as now the larger MPO's are receiving larger amounts and smaller MPO's a lesser amount of funds. This means, CAMPO is having to dip into its carryover funds. Meaning, CAMPO will be in a tight position in the near future. However, Bonakdar expressed that the SOW is important and it is ideal to look into how to fund it, including CAMPO's share. He noted the request would need to be taken to the CAMPO Policy Board.

Chair Brauner noted that if the request is to position the Loop to be prepared for anticipated funds, it would be appropriate for the Loop Board to support the study.

Commissioner Roger Nyquist requested a dollar amount projection of what the transit funds with HB 2017 will be. He stated that it is important to do things right the first time and that if the

	group felt the study would be appropriate, Linn County would be willing to support it financially.	
6. Transit District Discussion Follow Up	Warnock noted that this would be addressed with the development of a SOW for the concept of the Transit Development Plan. Members agreed.	This will be addressed through the TDP of the Service Analysis Study.
7. Memorandum of Agreement (MOA)	Staff has begun pulling information for the MOA and is hoping to have it finalized by the Fall. Staff is looking for guidance from the Board on whether the MOA needs to include all the partners on a single MOA signed by all participants, or does there need to be single MOA's between each party and the Loop Board. There is a lack of clarity due to the way the original IGA was written.	Staff to develop MOA's between each participant and the Board. MOA's should include funding, data flow, and expectations of communications.
	Members discussed the MOA. It was unclear as to why an MOA was needed if an IGA was in place and through that IGA the City of Albany had been given authority to continue to conduct operations of the Loop. Barry Hoffman noted that it had been questioned whether the City continued to bill OSU or if the Board would now be billing.	
	Chair Brauner clarified that at the beginning of the Loop Board formation it had been stated that the operations would continue as they had in the past. However, it is now time to discuss how to continue moving forward and that the MOA should address those questions. Chair Brauner went on to suggest that there be individual MOA's between each participant. He suggested that funding, data flow (between entities), and expectations of communications be included in the MOA's.	
8. Budget and Ridership Reports	Hoffman reviewed the Budget and Ridership reports. He noted enrollment and gas prices have effected ridership. However, the	

	year ended well. In July, the first month of the new fiscal year (an	
	off month) there was a higher ridership than the prior year.	
9. Webpage Update	Emma Chavez advised that the Loop Website had been activated under the City of Albany and the old webpage under COG will be removed. All agenda's and minutes for the Board and TAC will be posted on the new site. Social media information may be found at the bottom of the webpage. A link to the new site will be emailed out to members.	
10. Next Meeting and Future Agenda Items	The Chair advised that the next meeting date for the Board is Tuesday, November 28 th . If the Board needs to meet prior to November, a special meeting may be called to order. Staff advised that information on HB 2017 Rulemaking may be made available to members via email as soon as the information is made available.	
11. Other Business	There was no other business.	_
12. Adjourn	Meeting adjourned at 4:09 pm.	



DRAFT

Oregon Cascades West Council of Governments (OCWCOG) Corvallis Area MPO and Albany Area MPO

Request for Proposals Linn-Benton Loop Service Development Plan

Proposals will be accepted until **Day/Date/Time**

Troposais will be accepted until <u>bay/bate/Time</u>
Proposals must be delivered to Oregon Cascades West Council of Governments Attention: 1400 Queen Avenue SE #201, Albany Oregon 97322.
Proposals may be forwarded by email to:
(Name),
(Title)
Oregon Cascades West Council of Governments
Community and Economic Development
1400 SE Queen Ave, Suite 205
Albany OR, 97322
541-924- XXXX Direct 541-967-4651 fax
(email) www.ocwcog.org
or by U.S. Mail or hand delivered to OCWCOG, attention, at 1400 Queen Avenue SE, Suite 201 Albany
Oregon 97322 as long as they are received by OCWCOG before the deadline.
(Note: We would recommend the contact be Emma Chavez, as the administrative support person for the Loop Board and TAC, but that would be the
COG's decision.)

Oregon Cascades West Council of Governments, in accordance with the provisions of Title VI of the Civil Rights Act of 1964 and subsequent regulations, hereby notifies all interested parties that it will affirmatively ensure that all contractors will be afforded full and fair opportunity to submit bids in response to this invitation and will not be discriminated against on the grounds of race, color or national origin.

Background

The Linn-Benton Loop has provided transit service to residents of Benton County and Linn County for more than three decades. The City of Albany has provided the transit service and previously administered federal, state and local grants under the general guidance of a Linn-Benton Loop Commission. In 2016 a new Governing Board was established for the Linn-Benton Loop. Governing Board

members reflect the six primary funding partners for the Loop service, as noted below. The Corvallis Area MPO (CAMPO) and the Albany Area MPO (AAMPO) staff the Governing Board and administer the Linn-Benton Loop's transit service; with the City of Albany serving as the operations contractor for the transit service. The Governing Board established a Technical Advisory Committee to advise the Governing Board and staff regarding operations and performance of the Linn-Benton Loop transit service.

The Linn-Benton Loop operates six days a week with service between Corvallis and Albany. The current route and schedule was essentially developed more than a decade ago. In 2013 an "Express Service" was developed and provides service five days a week, during school terms, between Corvallis and Linn-Benton Community College in Albany. A very important element of the "Express Service" is the connection with East Linn County, served by the Linn Shuttle with a connection to the Linn-Benton Loop at Linn-Benton Community College.

The 2016-2017 ridership was 110,000 including approximately 40,000 Oregon State University student/staff/faculty rides and 29,000 Linn-Benton Community College student/staff/faculty rides. The 2015-2016 ridership was 112,000. The ridership between 2011-2012 and 2014-2015 ranged between 118,000 and 130,000.

Operational funding is provided through the Linn-Benton Loop partner agencies, and consists primarily of Federal Section 5307 funds (allocated by the Corvallis Area MPO and the Albany Area MPO); Oregon State University funds; Linn-Benton Community College funds; state transit funds allocated by Benton County and Linn County; Federal Section 5310 funds; and ridership fares. Capital funding has, in the past decade, included Federal Section 5339 funds and federal stimulus (ARRA) funds, with local match funds provided by the Linn-Benton Loop partners.

With the approval of Oregon HB 2017 (State Transportation Improvement Fund) the operational funding for the Linn-Benton Loop could, conceptually, double in the near future, as STIF revenues begin to accrue beginning in 2018-2019.

The Linn-Benton Loop Governing Board requested the Corvallis MPO, the Albany Area MPO and the Linn-Benton Loop Technical Advisory Committee to review service needs and potential opportunities to increase transit service to meet these needs. Although this service analysis must include Oregon State University and Linn-Benton Community College, a primary focus will be the unmet needs and potential service opportunities of the general public; with an emphasis on residents with low income, consistent with HB 2017.

Objective

Oregon Cascades West Council of Governments (CAMPO/AAMPO) invites proposals from contractors to study ridership needs and opportunities in Corvallis and Albany that could be addressed by increased Linn-Benton Loop service;

review current service schedule strengths and deficiencies; and develop a recommended transit service delivery plan for the Linn-Benton Loop.

The desired product is a practical, short-term operations roadmap focused on routes and scheduling, at a sufficiently detailed level to be useful for project plan requirements envisioned to be required under HB 2017 rulemaking. It is envisioned that the road map will be used for up to five years; with a subsequent update developed which will include a comprehensive assessment of the delivery of the improved transit services by the Linn-Benton Loop and other transit programs supported with HB 2017 funds.

Summary

It is important to note the long list of transportation plans that have either been completed in the past few years or are currently being developed. These plans include: Update of Corvallis Area MPO Regional Transportation Plan; (Initial) Albany Area MPO Regional Transportation Plan; Corvallis Transportation System Plan; Benton County Transportation System Plan; Albany Transportation System Plan; Linn County Transportation System Plan; Benton County Coordinated Human Services-Public Transportation Plan; Linn County Coordinated Human Services-Public Transportation Plan; and Albany Transit Development Plan.

It is anticipated these documents will provide a substantial foundation for the Linn-Benton Loop Service Plan. The primary need is to develop specific route/schedule recommendations to address the public transit needs of the general public between Corvallis and Albany; while continuing to address the public transit needs of Oregon State and Linn-Benton Community College students and staff.

Longer-term planning and policy goals for the Linn-Benton Loop system, such as might be included in a transit development plan, are not within the scope of this project. If it appears necessary in the future to develop such a transit development plan, this may be addressed through a separate RFP at a future time.

Project Tasks

Task 1: Coordination with OCWCOG CAMPO/AAMPO staff ("COG") and the Linn-Benton Loop Technical Advisory Committee ("TAC") to collaborate on and to guide tasks

- Contractor will work with COG staff and the TAC to refine the work plan and develop a legal agreement.
- During the active phases of the project contractor will check-in with COG staff 2-5 times a month to discuss and collaborate on tasks. This may be in person, or by phone or email.

- At least once per month, per a schedule to be mutually determined, contractor will meet or teleconference with COG staff and members of a TAC workgroup to provide a project update, identify and resolve issues, and seek clarification and direction on project-related matters. A brief written agenda and simple action/decision minutes will be provided.
- Work with COG staff to obtain and review all related public transit plans/demographic information/transit ridership studies/other materials.
- Work with COG and the TAC to efficiently complete all tasks.

Task 2: Existing Conditions Memo

- Describe the existing public transit programs in Corvallis and Albany, which have or potentially offer connections to the Linn-Benton Loop. This section should be brief and focus on connectivity aspects.
- Identify those areas or sections of Linn and Benton Counties which are
 presently not served or are currently under-served by public transit and
 could potentially be served by an expansion of Linn-Benton Loop service
 or by increased connections of other transit services within the LinnBenton Loop area. Areas of residents with low income and/or areas where
 transportation is a barrier to employment must specifically be identified.
- Review and describe recent on-board surveys for the Linn-Benton Loop, Linn Shuttle, Corvallis Transit System and Albany Transit System.
 Determine if additional on-board survey information is required.
- If required, and if authorized under contractor's agreement and so directed by COG, work with COG, TAC, and local partners to develop and conduct the survey. In its response to this RFP the Contractor should provide a separate estimate of the cost of an on-board survey.

Task 3: Analysis of Transit Needs

 A key component of the Linn-Benton Loop Service Plan is the transit needs assessment of potential riders. The Linn-Benton Governing Board, and the Benton County Board of Commissioners and Linn County Board of Commissioners, which will allocate HB 2017 funds, need to better understand the needs of residents within the Linn-Benton Loop potential service area who currently do not use public transit, and if/how improved transit service could address their transportation needs. (This includes the potential area served by better connections between local transit programs and the Linn-Benton Loop.)

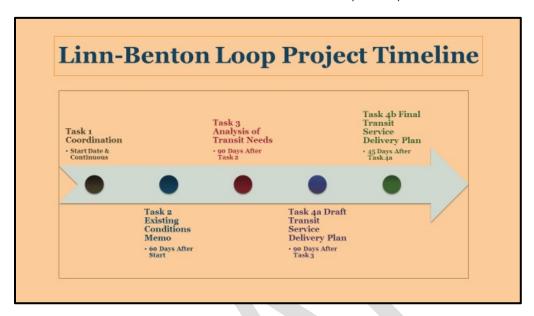
- In responding to this RFP, Contractor should generally describe how it will
 use existing demographic data, data from other current transit plans,
 college and university class schedules, community outreach efforts, and
 other means to develop and assess information about transit needs for the
 general public. The needs of low income residents, including employment
 needs, is particularly important in addressing the requirements of HB
 2017.
- Other than the review of published class time schedules and staff work schedules for transit scheduling purposes, it is anticipated that a wider outreach to OSU and LBCC students/staff/faculty will not be the primary responsibility of the contractor. The two colleges may decide to survey their students/staff/faculty. If so, the contractor will need to work with the two colleges, provide limited consultation as requested on data needs and survey design, review the information collected by the two colleges, and incorporate the findings into the Linn-Benton Loop Service Plan.

Task 4: Transit Service Delivery Plan

- The development of a transit service delivery plan is the most important element of the Linn-Benton Loop Service Plan. The existing route/schedule (other than the "Express Service) was developed more than a decade ago and does not well serve the general public, and may not adequately address the scheduling needs of the two colleges.
- The Linn-Benton Loop Governing Board wants a fresh look to review Linn-Benton Loop service options which (1) continue to serve the needs of OSU and LBCC students/staff/faculty; and (2) provide realistic, cost-effective and expanded transit options for the general public with an emphasis on low income residents. In doing so, it is important to retain the character of the Loop as an FTA-designated commuter bus service.
- Contractor will develop service options which include routes, stop locations, route-length travel times, days of service, hours of operation, frequency of service, and vehicles required. It is very important to develop the service options in coordination with the existing routes/schedules of the Linn Shuttle, Albany Transit System and Corvallis Transit System. Where applicable, recommendations should be made where minor modifications to these routes/schedules might improve connectivity.
- Contractor will provide cost estimates for transit operations (driver, fuel, maintenance, etc.) and capital vehicle expenses, for the above service options. These should be at a sufficient level of refinement to be used in developing project plan budgets including information needed for HB 2017 requirements. Options should be presented in increments within a total budget range of approximately \$600,000.

Estimated Project Timeline

The estimated project timeline shows elapsed time from the start of project, following execution of an agreement with the selected contractor. Actual dates can be determined in discussion with contractor, COG, and TAC.



Consultant Budget:

The consultant budget for this project is estimated to be \$40,000 - \$50,000.

Guidelines for Content of Proposal:

- Name of and overview of contractor's firm.
- Names(s) and contact information for the contractor.
- Project team members and their qualifications. It is expected that the
 personnel listed will serve as the team members assigned to this project.
- Statement of firm qualifications including successful completion of similar tasks, with particular emphasis on the development of transit service routes/schedules. Please include names and contact information for at least three professional references for whom similar work has been performed.
- Since this project utilizes Federal funds, the Contractor must follow all applicable Federal laws and regulations when performing the work. These provisions will be a part of the eventual legal agreement.

For additional information contact:

Phil Warnock Community Development Director 1400 SE Queen Ave, Suite 205 Albany OR, 97322 pwarnock@ocwcog.org 541-924-8474



Memorandum of Agreement (MOA) Between Linn-Benton Loop Policy Board And CITY OF ALBANY

This MOA is made and entered into execution by and between the Linn-Benton Loop Board, hereinafter known as the Board, and the City of Albany, hereinafter known as Albany.

SECTION 1. SCOPE OF SERVICES

The purpose of this MOA is to formalize agreements related to funding, operations, and ongoing expectations for continuing the Loop service between the Board and Albany.

SECTION 2. Linn-Benton Loop Board

- **A.** Authorize Albany to accept Federal Section 5310 funds related to the operation of the Loop.
- **B.** Review, comment, and offer recommendations, or suggestions, on the annual budget of the Loop.
- **C.** Review and set partnership contribution amounts for funding of the Loop and make recommendations to Albany regarding routes and schedules.
- **D.** Seek, identify, and recommend new funding sources for the Loop.
- **E.** Review and make recommendations regarding level of service, operation improvements, and performance of the Loop.
- **F.** Sponsor and administer the development and implementation of plans, programs, projects, and studies for the Loop.

SECTION 3. City of Albany Responsibilities

- **A.** As the transit provided, accept and manage Federal Section 5310 funds for the operation of the Loop.
- **B.** Maintain the Loop service according to policy direction provided by the Board.
- **C.** Responsible for budget, appropriation, day to day operations, and all other actions permitted by law and required to perform the Loop service.
- **D.** Provide quarterly budget and ridership reports at Loop Board and TAC meetings.

SECTION 4. PROVISIONS

A. Contract Period: This agreement shall be effective upon signing by both parties and shall terminate on June 30, 2018, unless this agreement is hereafter modified in writing.

- **B.** Amendments: Any amendment to this agreement shall be made in writing to the Board at least thirty (30) days before the Board may make a decision.
- C. <u>Termination</u>: This agreement may be terminated by either party. Suspension in whole or in part of this agreement by either party will require ninety (90) days written notice to the other party.
- **D.** <u>Discrimination</u>: The parties shall not discriminate on the basis of race, religion, sex, color, age, source of income, sexual orientation, or national origin in the performance of this contract.
- **E.** <u>Indemnification</u>: To the extent permitted by law, each party shall indemnify and hold harmless the other from any suits or damages caused by the negligent actions or omission in connection or association with the performance of this agreement.

IN WITNESS WHEREOF, the parties hereto each herewith subscribe the same in duplicate.

 Hal Bruner	First and Last Name	
Linn-Benton Loop Board Chair	City of Albany	
1400 Queen Ave SE Ste 201	Street Address	
Albany, OR. 97322	City, State Zip	
Date:	Date:	_

revstat.rpt

11/27/2017 10:24AM Periods: 0 through 15

Revenue Status Report

Page:

City of Albany 07/01/2017 through 6/30/2018

213

Public Transit

50

Public Works

1107

Linn-Benton Loop

1107	Linn-Benton Loop					
Acco	unt Number	Adjusted Estimate	Revenues	Year-to-date Revenues	Balance	Prct Rcvd
42030	FTA Section 5310 Grant	27,500.00	6,516.00	6,516.00	20,984.00	23.69
42042	FTA Section 5309 Grant	348,600.00	0.00	0.00	348,600.00	0.00
42045	FTA Section 5307	316,200.00	32,364.00	32,364.00	283,836.00	10.24
42816	Special Transit Fund: Linn Co	17,000.00	4,080.00	4,080.00	12,920.00	24.00
42817	Special Transit Fund: Benton Co	22,000.00	5,500.00	5,500.00	16,500.00	25.00
42835	LBCC Partnership	113,900.00	0.00	0.00	113,900.00	0.00
42836	OSU Partnership	113,900.00	0.00	0.00	113,900.00	0.00
43301	Bus Fares	22,000.00	11,352.48	11,352.48	10,647.52	51.60
48010	Interest	300.00	-263.37	-263.37	563.37	-87.79
49041	From Capital Equipment Fund	71,400.00	0.00	0.00	71,400.00	0.00
49905	Beginning Balance	68,000.00	27,812.83	27,812.83	40,187.17	40.90
	Total Public Transit	1,120,800.00	87,361.94	87,361.94	1,033,438.06	7.79
	Grand Total	1,120,800.00	87,361.94	87,361.94	1,033,438.06	7.79

expstat.rpt

11/27/2017 10:23AM Periods: 1 through 12

Expenditure Status Report

Page:

City of Albany 07/01/2017 through 6/30/2018

213 Public Transit

50 Public Works

1107 Linn-Benton Loop

Acco	unt Number	Adjusted Appropriation	Expenditures	Year-to-date Expenditures	Year-to-date Encumbrances	Balance	Prct Used
51001	Wages & Salaries	230,800.00	68,407.48	68,407.48	0.00	162,392.52	29.64
52001	Temporary Employees	25,000.00	5,131.48	5,131.48	0.00	19,868.52	20.53
53001	Overtime	2,000.00	758.10	758.10	0.00	1,241.90	37.91
54005	Unemployment Claims	100.00	0.00	0.00	0.00	100.00	0.00
56001	Employer Paid Benefits	171,200.00	46,620.00	46,620.00	0.00	124,580.00	27.23
60101	Contractual Services	3,600.00	1,247.91	1,247.91	56.00	2,296.09	36.22
60211	Insurance & Bonds	4,800.00	4,902.72	4,902.72	0.00	-102.72	102.14
60216	Software License Fees	700.00	0.00	0.00	0.00	700.00	0.00
61006	Advertising & Publications	500.00	0.00	0.00	0.00	500.00	0.00
61010	Duplication & Fax	1,500.00	466.35	466.35	0.00	1,033.65	31.09
61011	Education & Training	800.00	94.99	94.99	252.36	452.65	43.42
61024	Materials & Supplies	3,000.00	1,087.45	1,087.45	100.98	1,811.57	39.61
61026	Meetings & Conferences	300.00	134.48	134.48	0.00	165.52	44.83
61027	Memberships & Dues	900.00	300.00	300.00	0.00	600.00	33.33
61033	Printing & Binding	800.00	0.00	0.00	0.00	800.00	0.00
61040	Uniforms	600.00	0.00	0.00	3,138.00	-2,538.00	523.00
61041	Vehicle Fuel Charges	54,000.00	6,653.24	6,653.24	0.00	47,346.76	12.32
63006	Power & Light	1,000.00	96.62	96.62	0.00	903.38	9.66
63007	Heating & Fuel	200.00	34.78	34.78	0.00	165,22	17.39
63009	Telephone	1,000.00	234.67	234.67	0.00	765.33	23.47
63011	Water Service	800.00	0.00	0.00	0.00	800.00	0.00
63015	Stormwater Service Charges	500.00	0.00	0.00	0.00	500.00	0.00
65006	Maint: Building	4,100.00	1,270.34	1,270.34	0.00	2,829.66	30.98
65008	Maint: Communications Equipment	500.00	0.00	0.00	0.00	500.00	0.00
65513	Vehicle Maintenance	67,300.00	11,310.57	11,310.57	1,165.19	54,824.24	18.54
66010	Central Service Charges	33,100.00	11,033.32	11,033.32	0.00	22,066.68	33.33
66011	Equipment Replacement	9,800.00	3,266.68	3,266.68	0.00	6,533.32	33.33
66014	Information Technology Services	6,700.00	2,233.32	2,233.32	0.00	4,466.68	33.33
66015	IT Equipment Replacement	300.00	100.00	100.00	0.00	200.00	33.33
66017	Public Works Administration Charges	38,400.00	10,631.44	10,631.44	0.00	27,768.56	27.69

Attachment D1

Expenditure Status Report

expstat.rpt

11/27/2017 10:23AM Periods: 1 through 12

City of Albany 07/01/2017 through 6/30/2018

Page:

2

213

Public Transit

50

Public Works

1107

Linn-Benton Loop

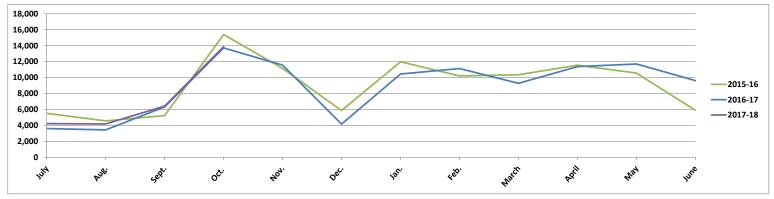
Account Number	Adjusted Appropriation	Expenditures	Year-to-date Expenditures	Year-to-date Encumbrances	Balance	Prct Used
66030 Building Maintenance Charges	5,300.00	1,766.68	1,766.68	0.00	3,533.32	33.33
66505 Physical Exams & Medicals	300.00	95.00	95.00	0.00	205.00	31.67
66511 Flexible Spending Admin Fees	200.00	56.16	56.16	0.00	143.84	28.08
67010 Safety Recognition Program	100.00	0.00	0.00	0.00	100.00	0.00
69015 Reserve: Operating	30,600.00	0.00	0.00	0.00	30,600,00	0.00
70005 Capital Equipment	420,000.00	0.00	0.00	423,634.00	-3.634.00	100.87
Total Public Transit	1,120,800.00	177,933.78	177,933.78	428,346.53	514,519.69	54.09
Grand Total	1,120,800.00	177,933.78	177,933.78	428,346.53	514.519.69	54.09

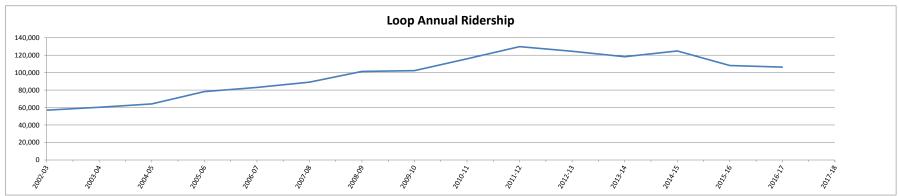
LINN-BENTON LOOP WEEKDAY RIDERSHIP REGULAR LOOP PLUS LOOP EXPRESS 2016 -2017

MONTH	2002-03	2003-04	2004-05	2005-06	2006-07	2007-08	2008-09	2009-10	2010-11	2011-12	2012-13	2013-14	2014-15	2015-16	2016-17	2017-18	+/-	Ratio
July	2,794	3,260	3,237	3,319	3,692	3,975	6,391	4,709	4,781	5,911	6,036	6,045	6,106	5,512	3,606	4,223	617	17.1%
Aug.	2,859	2,249	3,143	3,663	3,912	4,140	5,245	3,599	4,261	6,502	5,977	5,331	4,798	4,562	3,430	4,174	744	16.3%
Sept.	2,425	2,812	3,526	4,240	4,920	4,992	5,614	5,125	6,442	8,303	7,293	4,621	6,751	5,228	6,314	6,418	104	2.0%
Oct.	6,973	8,460	7,934	10,139	11,093	11,539	14,446	13,013	13,527	16,046	16,490	16,516	18,648	15,384	13,712	13,861	149	1.0%
Nov.	4,800	5,342	6,705	8,422	8,681	8,640	9,643	10,056	11,917	13,440	12,245	12,095	11,667	11,153	11,557		-11,557	-103.6%
Dec.	3,178	3,412	3,145	3,717	3,338	3,310	5,646	5,393	5,625	5,598	4,600	6,418	7,496	5,860	4,163		-4,163	-71.0%
Jan.	6,021	5,895	6,530	7,684	8,204	9,075	10,557	11,888	12,667	12,462	14,039	13,599	13,391	11,979	10,439		-10,439	-87.1%
Feb.	6,666	6,175	5,868	7,990	8,299	9,152	9,589	10,608	11,415	13,078	13,188	10,736	12,417	10,205	11,126		-11,126	-109.0%
March	4,736	5,714	5,907	6,801	7,096	7,232	7,830	9,314	10,529	10,733	9,846	9,521	10,281	10,350	9,270		-9,270	-89.6%
April	6,766	6,836	7,172	7,886	8,952	10,437	11,054	11,963	13,566	14,659	14,149	13,926	13,892	11,548	11,365		-11,365	-98.4%
May	5,902	6,206	6,764	8,885	9,237	9,753	9,219	10,487	13,261	14,507	13,320	12,161	11,885	10,555	11,700		-11,700	-110.8%
June	3,937	3,955	4,185	5,474	5,575	6,927	6,201	6,225	7,922	8,604	7,202	7,311	7,461	5,883	9,616		-9,616	-163.5%
Sub Total*	57,057	60,316	64,116	78,220	82,999	89,172	101,435	102,380	115,913	129,843	124,385	118,280	124,793	108,219	106,298		-1,921	-1.8%
Saturday	0	0	0	0	1,938	2,643	2,931	3,325	3,804	4,459	4,108	3,977	3,923	3,376				
Grand Total	57,057	60,316	64,116	78,220	84,937	91,815	104,366	105,705	119,717	134,302	128,493	122,257	128,716	111,595	106,298			

*Reg Loop and Express Loop

**Try Transit Week Occurs in October





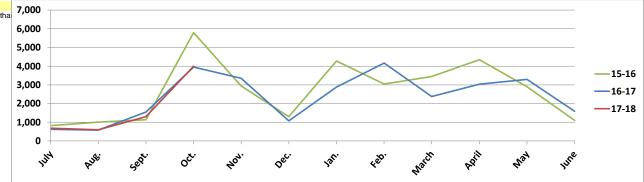
LINN-BENTON LOOP LBCC PASS PROGRAM 2016 - 2017

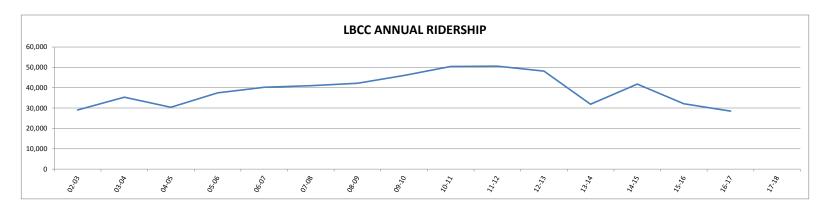
MONTH	02-03	03-04	04-05	05-06	06-07	07-08	08-09	09-10	10-11	11-12	12-13	13-14	14-15	15-16	16-17	17-18	+/-	Ratio
July	792	1,124	1,056	856	818	1,166	1,587	1,134	1,384	1,419	1,309	1,262	1,244	821	619	684	-202	-24.6%
Aug.	737	422	706	731	732	981	1,146	573	791	1,322	1,158	940	911	1,008	577	591	-431	-42.8%
Sept.	454	777	960	1,774	1,741	1,668	1,259	1,489	2,087	2,279	2,169	737	1,588	1,133	1,542	1,297	409	36.1%
Oct.	4,155	6,251	4,411	5,373	6,314	6,374	7,050	6,695	6,574	7,500	7,074	4,947	7,217	5,789	3,950	3,991	-1,839	-31.8%
Nov.	2,921	3,396	3,564	4,598	4,892	4,544	4,692	5,376	5,655	6,169	5,599	3,719	5,092	2,945	3,356		411	14.0%
Dec.	1,326	1,706	1,071	1,175	1,151	773	2,135	1,873	1,746	1,521	1,114	1,489	2,547	1,297	1,076		-221	-17.0%
Jan.	3,500	4,046	3,538	3,810	4,365	4,500	4,949	5,795	6,187	5,098	5,913	3,936	5,381	4,276	2,883		-1,393	-32.6%
Feb.	3,290	4,190	3,366	4,342	4,719	4,582	4,467	5,150	5,143	5,746	5,836	2,983	4,678	3,043	4,164		1,121	36.8%
March	2,407	3,320	2,877	3,456	3,569	3,253	3,441	4,250	4,675	4,426	4,036	2,489	3,613	3,448	2,379		-1,069	-31.0%
April	4,205	4,419	3,826	4,248	4,772	5,350	5,121	5,855	7,049	6,234	6,063	3,788	4,973	4,348	3,037		-1,311	-30.2%
May	3,689	3,954	3,658	4,998	4,857	4,962	4,188	5,443	6,512	6,174	5,574	3,549	2,946	2,902	3,290		388	13.4%
June	1,582	1,707	1,310	2,055	2,249	2,798	2,124	2,422	2,632	2,703	2,265	2,046	1,547	1,104	1,586		482	43.7%
TOTAL	29,058	35,312	30,343	37,416	40,179	40,951	42,159	46,055	50,435	50,591	48,110	31,885	41,737	32,114	28,459		9,852	
Sat	0	0	0	0%	232	356	535	683	791	760	627	594	525	425				
Grand Total	29,058	35,312	30,343	37,416	40,411	41,307	42,694	46,738	51,226	51,351	48,737	32,479	42,262	32,539	28,459			

5 days averaged; passes not counted during Try Transit Week.
Sept 2002: College classes began approximately 2 weeks later tha
July 2003: Cut 4 runs.

6,000

Jan. 2004: 2 snow days + MLK day.



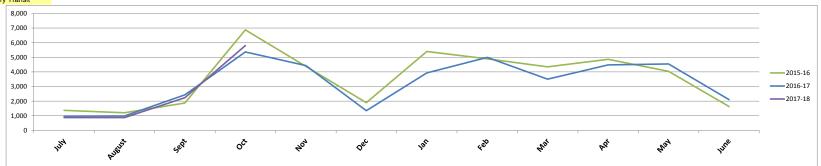


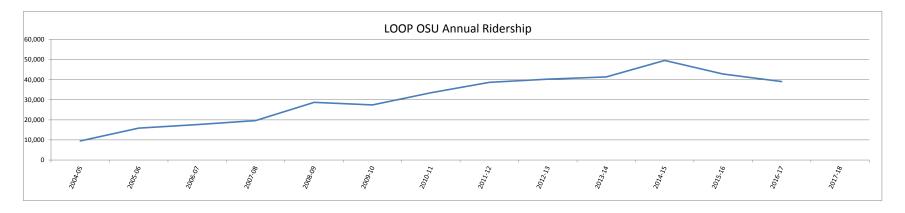
LINN-BENTON LOOP OSU PASS PROGRAM 2016-2017

MONTH	2004-05	2005-06	2006-07	2007-08	2008-09	2009-10	2010-11	2011-12	2012-13	2013-14	2014-15	2015-16	2016-17	2017-18	+/-	Ratio
July	153	467	1,126	849	1,786	1,001	837	1,301	1,652	1,783	1,826	1,366	970	873	-396	-29.0%
August	564	590	854	869	1,262	662	849	1,390	1,582	1,439	1,337	1,202	988	880	-214	-17.8%
Sept	532	1,007	1,171	1,089	1,217	1,191	1,685	2,250	2,140	1,242	2,033	1,875	2,428	2,236	553	29.5%
Oct	1,068	1,866	2,278	2,308	3,962	3,841	4,295	5,071	5,717	6,213	7,959	6,872	5,370	5,802	-1,502	-21.9%
Nov	1,073	1,648	1,870	1,863	2,629	2,720	3,971	4,237	4,020	4,448	5,190	4,381	4,435		54	1.2%
Dec	488	730	705	719	1,379	1,259	1,587	1,297	1,239	2,035	2,770	1,893	1,343		-550	-29.1%
Jan	1,068	2,254	1,607	2,175	3,345	3,418	4,099	3,749	4,711	5,084	5,658	5,399	3,934		-1,465	-27.1%
Feb	975	1,615	1,623	2,092	3,108	3,046	3,499	4,123	4,619	3,949	5,223	4,890	4,991		101	2.1%
Mar	832	1,230	1,320	1,546	2,185	2,553	2,986	3,080	3,111	3,206	4,235	4,345	3,505		-840	-19.3%
Apr	1,064	1,577	1,885	2,227	3,355	3,476	4,191	4,943	4,992	5,005	6,259	4,864	4,476		-388	-8.0%
May	1,029	1,822	2,045	2,238	2,842	2,942	3,529	4,763	4,443	4,362	4,647	4,038	4,540		502	12.4%
June	661	1,102	1,168	1,621	1,654	1,335	1,931	2,440	2,036	2,588	2,442	1,636	2,107		471	28.8%
Sub Total	9,507	15,908	17,652	19,596	28,724	27,444	33,459	38,644	40,262	41,354	49,579	42,761	39,087		3,674	-15.9%
Saturday	0	0%	502	400	592	600	639	834	814	743	771	771				
Grand Total	9,507	15,908	18,154	19,996	29,316	28,044	34,098	39,478	41,076	42,097	50,350	43,532	39,087		ĺ	

July 2004: Begin pass program
Try Transit



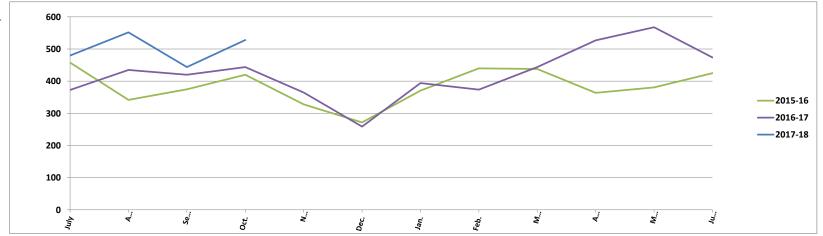


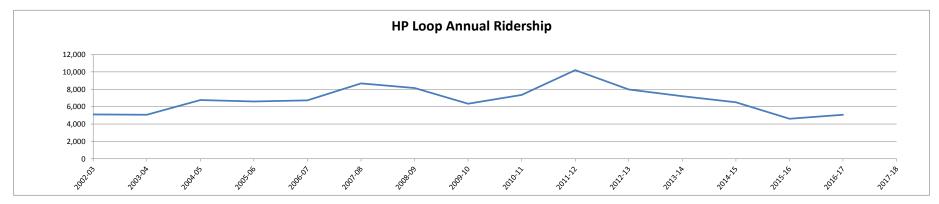


LINN-BENTON LOOP HEWLETT PACKARD PASS PROGRAM 2016-2017

MONTH	2002-03	2003-04	2004-05	2005-06	2006-07	2007-08	2008-09	2009-10	2010-11	2011-12	2012-13	2013-14	2014-15	2015-16	2016-17	2017-18	+/-	Ratio
July	336	501	540	551	580	627	1,091	496	532	766	819	592	599	458	373	480	107	28.7%
Aug.	423	370	525	591	655	728	954	512	554	921	699	733	518	342	435	552	117	26.9%
Sept.	405	385	463	712	460	656	949	536	598	802	607	699	688	375	420	444	24	6.4%
Oct.	467	412	551	708	524	666	847	619	544	950	755	700	696	420	444	528	84	20.0%
Nov.	313	262	550	528	520	709	648	547	520	732	587	553	476	328	365		-365	-111.3%
Dec.	307	262	377	359	385	453	473	313	401	520	398	378	406	272	259		-259	-95.2%
Jan.	476	363	529	570	526	700	563	631	570	842	693	733	557	371	394		-394	-106.2%
Feb.	500	388	480	463	499	638	443	514	583	812	723	531	535	440	374		-374	-85.0%
March	572	432	695	465	595	819	448	617	800	858	684	635	570	438	444		-444	-101.4%
April	494	477	707	437	577	852	550	528	685	933	664	602	515	364	527		-527	-144.8%
May	407	547	714	605	744	775	527	533	724	1,046	688	535	459	381	568		-568	-149.1%
June	409	666	625	612	656	1,063	645	490	848	1,017	666	516	488	425	474		-474	-111.5%
Sub Total	5,109	5,065	6,756	6,601	6,721	8,686	8,138	6,336	7,359	10,199	7,983	7,207	6,507	4,614	5,077		463	9.1%
Saturday	0	0	0	0	5	25	6	11	6	29	18	4	5	5				
Grand Total	5,109	5,065	6,756	6,601	6,726	8,711	8,144	6,347	7,365	10,228	8,001	7,211	6,512	4,619				

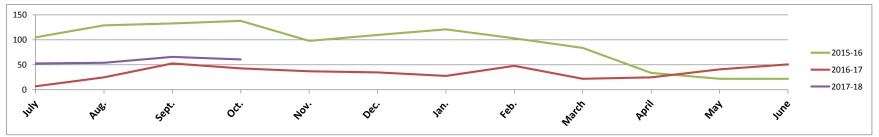
July 2003: Cut 4 runs. Sept. 2003: Runs restored.

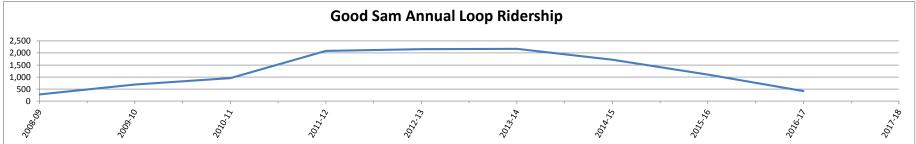




MONTH	2008-09	2009-10	2010-11	2011-12	2012-13	2013-14	2014-15	2015-16	2016-17	2017-18	+/-	Ratio
July		95	91	105	196	245	210	105	7	53	46	657.1%
Aug.		42	102	123	191	222	172	129	25	54	29	116.0%
Sept.		54	95	127	225	159	153	133	53	66	13	24.5%
Oct.		26	57	160	249	207	185	138	43	61	18	41.9%
Nov.	14	45	48	178	162	147	147	98	37		-37	-100.0%
Dec.	17	58	54	134	124	129	178	110	35		-35	-100.0%
Jan.	8	45	66	169	188	206	102	121	28		-28	-100.0%
Feb.	18	53	33	202	160	161	118	103	48		-48	-100.0%
March	15	57	59	220	160	189	99	84	22		-22	-100.0%
April	82	58	116	194	204	162	117	34	25		-25	-100.0%
May	57	72	125	235	172	165	99	22	41		-41	-100.0%
June	65	82	112	239	130	180	141	22	51		-51	-100.0%
Sub Total	276	687	958	2,086	2,161	2,172	1,721	1,099	415		-181	
Saturday	3	2	5	16	34	14	11	11				
Grand Total	279	689	963	2,102	2,195	2,186	1,732	1,110	415			

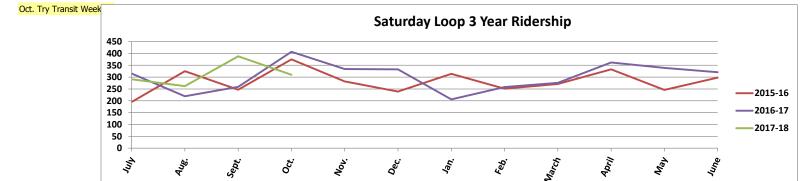
*This does not include the Saturday Loop.

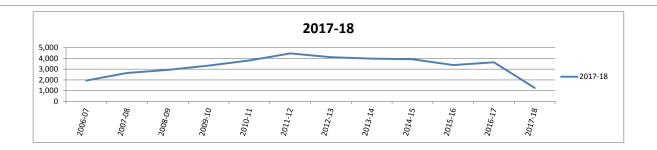




LINN-BENTON LOOP SATURDAY SERVICE 2017-2018

MONTH	2006-07	2007-08	2008-09	2009-10	2010-11	2011-12	2012-13	2013-14	2014-15	2015-16	2016-17	2017-18	+/-	Ratio
July		93	147	160	250	356	252	262	274	195	315	291	-24	-7.6%
Aug.	90	245	241	227	235	339	267	400	353	325	219	262	43	19.6%
Sept.	185	229	227	209	294	323	494	324	317	247	259	388	129	49.8%
Oct.	212	171	239	303	349	497	321	307	436	375	407	310	-97	-23.8%
Nov.	165	217	334	388	350	366	318	444	346	282	334		-334	-100.0%
Dec.	199	226	184	161	180	353	407	232	244	239	333		-333	-100.0%
Jan.	160	175	358	356	331	354	265	309	344	314	206		-206	-100.0%
Feb.	177	235	235	264	345	369	377	227	298	251	258		-258	-100.0%
March	206	257	232	334	349	399	385	421	342	271	276		-276	-100.0%
April	176	253	242	320	472	337	294	323	295	333	362		-362	-100.0%
May	147	275	251	357	340	367	319	400	403	246	339		-339	-100.0%
June	221	267	241	246	309	399	409	328	271	298	321		-321	-100.0%
Totals	1,938	2,643	2,931	3,325	3,804	4,459	4,108	3,977	3,923	3,376	3,629	1,251	-2,378	



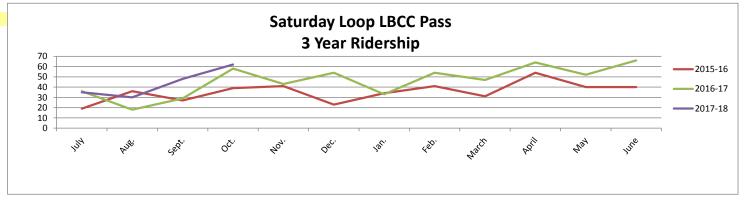


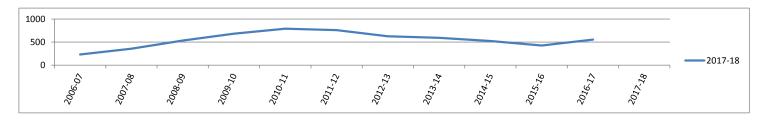
3

LINN-BENTON LOOP LBCC PASS PROGRAM SATURDAY SERVICE 2016-2017

MONTH	2006-07	2007-08	2008-09	2009-10	2010-11	2011-12	2012-13	2013-14	2014-15	2015-16	2016-17	2017-18	+/-	Ratio
July		8	16	18	37	44	56	51	35	19	36	35	-1	-2.8%
Aug.	12	2	30	31	33	48	28	48	42	36	18	30	12	66.7%
Sept.	17	18	31	22	35	44	56	43	35	27	29	48	19	65.5%
Oct.	22	12	23	46	72	66	38	48	56	39	58	62	4	6.9%
Nov.	28	16	50	74	69	75	55	70	57	41	43		-43	-100.0%
Dec.	33	37	50	41	40	84	57	32	37	23	54		-54	-100.0%
Jan.	19	24	74	66	92	69	61	61	43	34	33		-33	-100.0%
Feb.	19	43	48	70	82	68	53	31	45	41	54		-54	-100.0%
March	23	54	50	95	84	72	68	52	40	31	47		-47	-100.0%
April	19	58	53	85	86	63	39	63	52	54	64		-64	-100.0%
May	13	42	58	83	92	45	50	59	48	40	52		-52	-100.0%
June	27	42	52	52	69	82	66	36	35	40	66		-66	-100.0%
Totals	232	356	535	683	791	760	627	594	525	425	554		129	47.2%

Oct. Try Transit Week



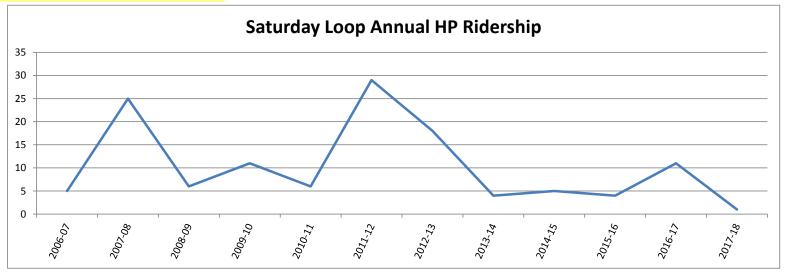


LINN BENTON LOOP HP PASS PROGRAM

SATURDAY SERVICE 2017-2018

MONTH	2006-07	2007-08	2008-09	2009-10	2010-11	2011-12	2012-13	2013-14	2014-15	2015-16	2016-17 2017-1	8 +/-	Ratio
July		0	0	0	0	0	1	3	2	2	2	1 -1	-50.00%
Aug.	0	0	0	1	0	0	7	0	3	0	2) -2	-100.00%
Sept.	1	0	0	3	0	0	2	0	0	2	3) -3	-100.00%
Oct.	2	0	0	2	0	1	3	1	0	0	0	0 0	#DIV/0!
Nov.	0	1	1	2	0	0	3	0	0	0	0	0	#DIV/0!
Dec.	2	3	0	1	0	0	0	0	0	0	2	-2	-100.00%
Jan.	0	5	4	0	0	1	1	0	0	0	2	-2	-100.00%
Feb.	0	4	0	0	1	3	0	0	0	0	0	0	#DIV/0!
March	0	6	0	0	0	6	0	0	0	0	0	0	#DIV/0!
April	0	3	0	2	3	4	0	0	0	0	0	0	#DIV/0!
May	0	2	1	0	2	9	0	0	0	0	0	0	#DIV/0!
June	0	1	0	0	0	5	1	0	0	0	0	0	#DIV/0!
Totals	5 5	25	6	11	6	29	18	4	5	4	11	L 7	0.6363636

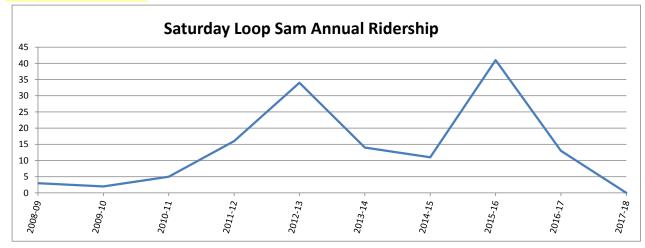
Oct. Try Transit Week



LINN-BENTON LOOP SAMARITAN PASS PROGRAM SATURDAY SERVICE 2017-2018

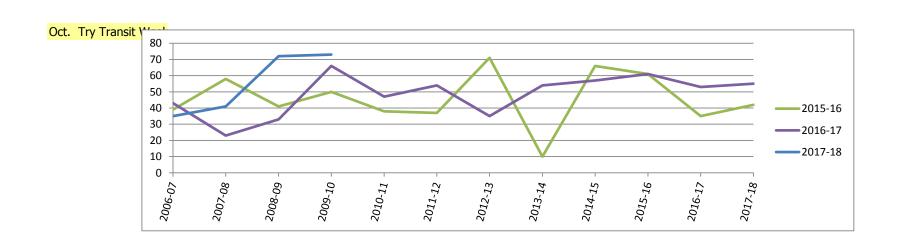
MONTH	2008-09	2009-10	2010-11	2011-12	2012-13	2013-14	2014-15	2015-16	2016-17	2017-18	+/-	Ratio
July	C	0	2	0	0	3	2	2	2	0	-2	#DIV/0!
Aug.	C	0	0	0	4	4	1	6	1	0	-1	#DIV/0!
Sept.	C	0	0	0	3	0	1	6	0	0	0	#DIV/0!
Oct.	0	0	2	0	3	2	2	3	0	0	0	#DIV/0!
Nov.	1	. 0	0	2	3	3	0	10	4		-4	#DIV/0!
Dec.	0	0	0	3	3	1	0	1	4		-4	#DIV/0!
Jan.	1	. 0	1	5	3	0	0	1	0		0	#DIV/0!
Feb.	0	0	0	0	0	0	0	1	0		0	#DIV/0!
March	1	. 0	0	4	5	0	0	3	0		0	#DIV/0!
April	0	0	0	0	4	1	2	4	0		0	#DIV/0!
May	C	0	0	1	5	0	2	3	2		-2	#DIV/0!
June	C	2	0	1	1	0	1	1	0		0	#DIV/0!
Totals	3	2	5	16	34	14	11	41	13	0	-13	#DIV/0!

Oct. Try Transit Week



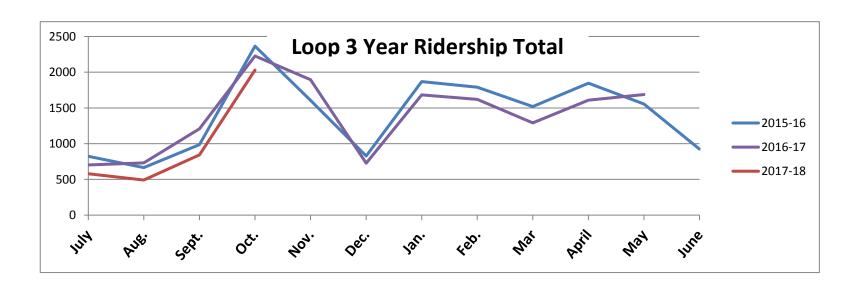
LINN BENTON LOOP OSU PASS PROGRAM SATURDAY SERVICE 2017-2018

MONTH	2006-07	2007-08	2008-09	2009-10	2010-11	2011-12	2012-13	2013-14	2014-15	2015-16	2016-17	2017-18	+/-	Ratio
July		19	35	27	21	37	38	40	34	39	43	35	-8	-18.6%
Aug.	15	37	46	28	47	37	45	75	42	58	23	41	18	78.3%
Sept.	50	23	30	32	69	62	123	72	64	41	33	72	39	118.2%
Oct.	48	24	44	59	65	125	89	51	80	50	66	73	7	10.6%
Nov.	52	24	50	53	78	65	54	98	92	38	47		-47	-100.0%
Dec.	45	30	27	32	18	47	74	43	52	37	54		-54	-100.0%
Jan.	69	28	89	92	59	68	50	71	61	71	35		-35	-100.0%
Feb.	64	36	48	51	62	69	70	37	55	10	54		-54	-100.0%
March	45	40	43	62	48	81	98	78	80	66	57		-57	-100.0%
April	43	28	52	57	81	60	61	72	72	61	61		-61	-100.0%
May	25	53	73	83	60	91	52	48	88	35	53		-53	-100.0%
June	46	58	55	24	31	92	60	58	51	42	55		-55	-100.0%
Totals	502	400	592	600	639	834	814	743	771	548	581	221	33	5.7%



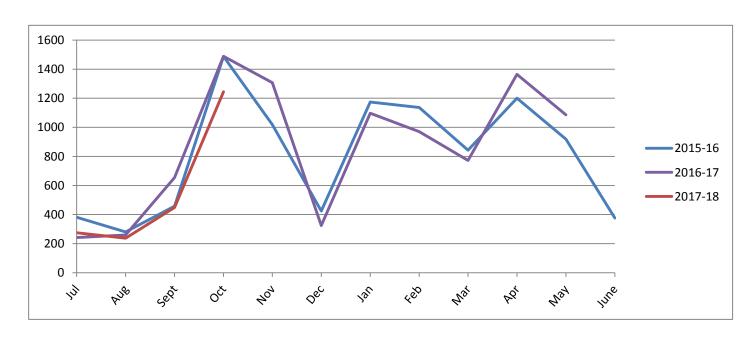
LINN-BENTON LOOP LOOP EXPRESS 2017-2018

MONTH	2013-14	2014-15	2015-16	2016-17	2017-18
July		754	822	702	578
Aug.		569	665	730	491
Sept.		317	987	1207	842
Oct.	2,180	3,259	2365	2227	2029
Nov.	1,892	2,019	1606	1895	
Dec.	745	1,125	827	727	
Jan.	2,180	2,221	1869	1682	
Feb.	1,584	1,811	1790	1621	
Mar	1,334	1,450	1519	1292	
April	2,167	2,106	1847	1608	
May	1,779	1,819	1554	1687	
June	941	1,156	923		
TOTAL	14,802	18,606	16,774	15,378	3,940



LOOP EXPRESS LBCC PROGRAM 2017-2018

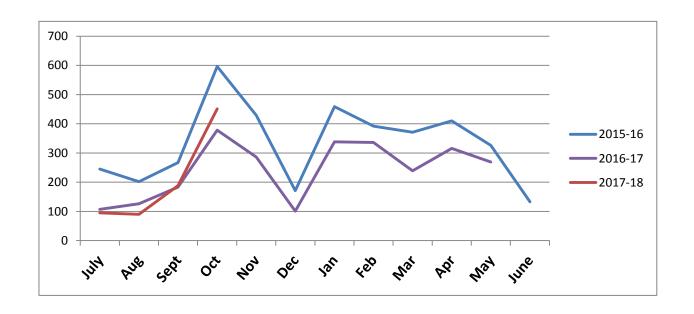
MONTH	2013-14	2014-15	2015-16	2016-17	2017-18
Jul		685	382	242	275
Aug		665	280	260	237
Sept		566	458	655	449
Oct	1,475	2,133	1488	1489	1245
Nov	1,315	1,395	1019	1307	
Dec	433	691	425	325	
Jan	1,342	1,525	1174	1097	
Feb	964	1,178	1137	971	
Mar	791	908	843	772	
Apr	1,261	1,333	1201	1364	
May	1,116	1,092	919	1086	
June	509	604	376		
TOTAL	9,206	12,775	9,702	9,568	•



LOOP EXPRESS OSU PROGRAM

MONTH -Benton I 2014-15 2015-16 2016-17 2017-18 2016-2017

July		328	245	107	95
Aug		329	202	126	90
Sept		189	267	183	188
Oct	524	737	596	378	451
Nov	420	423	429	286	
Dec	180	247	171	101	
Jan	590	573	459	338	
Feb	447	432	392	336	
Mar	356	357	371	239	
Apr	620	548	410	316	
May	481	480	326	269	
June	242	256	133		
TOTAL	3,860	4,899	4001	2679	



LOOP EXPRESS SAMARITAN PROGRAM 2016-2017

MONTH	2013-14	2014-15	2015-16	2016-17	2017-18
July		42	0	0	14
Aug		73	1	26	19
Sept		27	2	19	12
Oct		28	3	23	21
Nov		17	0	16	
Dec		47	3	15	
Jan		12	2	22	
Feb	25	1	1	19	
Mar	30	0	3	21	
Apr	27	2	6	21	
May	30	0	4	21	
June	25	1	1		
TOTAL	137	250	26	203	66

